




Double Door Latch. Eliminate the elbow catch.

Eliminates the need for an elbow catch, or other devices, and allows hardware to be installed out of the way.

- No need to reach inside cabinet to release elbow catch
- Doors can be closed in any order
- Low profile Latch mechanism reduces product footprint inside cabinet
- Requires use of a single lock (sold separately)
- Allows two or three point locking for standard or wardrobe style double door cabinets when used with a lock
- Easy to install and use
- Exceeds pull force above 150lbs



Lock Placement

LOCKS
Part numbers

STOCK LOCKS Part numbers

Lock on Right Door Lock on Left Door D200DL-BLK
D300DL-BLK

D300DL-BLK

DL-BLK D200DL-BLK

Also available in white finish.

Only from CompX Security Products, the one-stop cabinet lock supplier.

Call **864-297-6655** or visit **compx.com** to learn more.







Double Door Latch. Eliminate the elbow catch.

How it works:

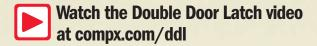
Eliminates the need for an elbow catch, or other devices, and allows hardware to be installed out of the way.

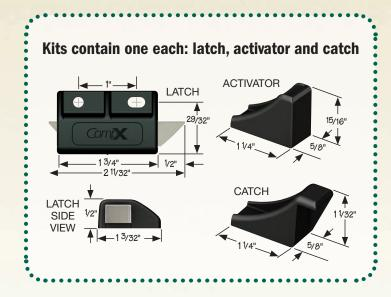
Example: D200DL-BLK with lock (sold separately) on right hand door

The lock is mounted on the right hand door. Inside the right hand door, install the activator; on the non-locking door, install the catch.

The latch should be installed inside top of cabinet. The activator pushes the bolt on the latch to the other side to engage the catch. The bolt on the catch side is spring-loaded, allowing the doors to be *closed* in any order.

Turn the key to lock the other door; both doors are now secure. The locking door must be opened first to disengage the bolt in the latch – the bolt will slide back, allowing the non-locking door (with the catch) to open.





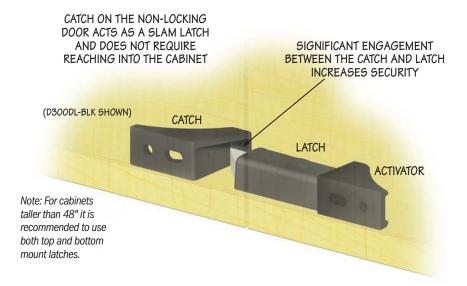
How to order:

- 1: Determine location of lock right hand or left hand
- 2: Decide where latch is needed top or bottom mount
- 3: Choose color black or white

Each kit comes with complete installation instructions. Instructions are also available online: **compx.com/instructions**

3D engineering models are also available online: compx.com/models

STOCK LOCKS Part numbers		
Lock Placement	Top Mount Kit	Bottom Mount Kit
Lock on Right Door	D200DL-BLK Black Finish	D300DL-BLK Black Finish
	D200DL-WHT White Finish	D300DL-WHT White Finish
Lock on Left Door	D300DL-BLK Black Finish	D200DL-BLK Black Finish
	D300DL-WHT White Finish	D200DL-WHT White Finish







For more information, call 864.297.6655